


How to Recover Joomla! Administrator Password via PHPMyAdmin

No comments



Joomla! Administration Password Recovery

For some reasons Joomla! admin password may be lost. In this situation, the administrator needs a solution to reset his/her password in order to take the website under control again. Resetting the password will be an easy job if you still have access to the hosting account of the website. In this article we will describe, how to recover a Joomla!

administration password via PHPMyAdmin.

In this article we use cPanel. Since it's the most common hosting control panel. But this guideline can be used for other panels as well.

Reset Joomla! Password via PHPMyAdmin

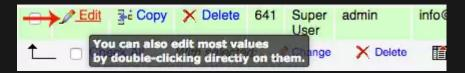
- 1 Go to your hosting area and login
- 2. Scroll down to the "Database" block and click on the "PHPMyAdmin" icon.
- 3. Select the database of the website by clicking on its name and wait for it to load the tables.



4. Click on the prefix_users table (prefix is the prefix of your Joomla! tables).



Find the "Super User" account and hit its "Edit" icon



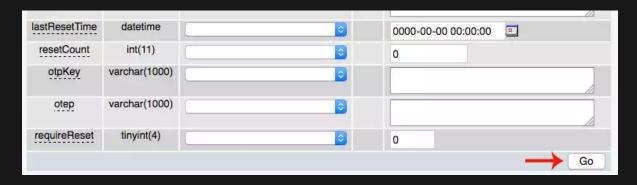
Note that your website may have multiple administrator. So, pay attention to find the right user

6. Find the "password" field and replace the hashed code below with the its current code:

433903e0a9d6a712e00251e44d29bf87:UJ0b9J5fufL3FKfCc0TLsYJBh2PFULvT



7 Click the "Go" button at the bottom of the form to save changes





Now, the Joomla! administrator password is admin. It's because the hashed code you entered in the password field is actually the MD5 hashed code of the word "admin". Some more examples go following:

secret:

d2064d358136996bd22421584a7cb33e:trd7TvKHx6dMeoMmBVxYmq0vuXEA4199

OU812:

5e3128b27a2c1f8eb53689f511c4ca9e:J584KAEv9d8VKwRGhb8ve7GdKoG7isMm

Also, you can decode the password you'd like with with a MD5 hash code generator like this: http://www.miraclesalad.com/webtools/md5.php

Video Version of this Tutorial:

Download this Article in PDF format Watch Video Tutorial

If you found this article useful, please let others know about it, by sharing.



Join Arashtad Community

Follow Arashtad on Social Media

We provide variety of content, products, services, tools, tutorials, etc. Each social profile according to its features and purpose can cover only one or few parts of our updates. We can not upload our videos on SoundCloud or provide our eBooks on Youtube. So, for not missing any high quality original content that we provide on various social networks, make sure you follow us on as many social networks as you're active in. You can find out Arashtad's profiles on different social media services.



Get Even Closer!

Did you know that only one universal Arashtad account makes you able to log into all Arashtad network at once? Creating an Arashtad account is free. Why not to try it? Also, we have regular updates on our newsletter and feed entries. Use all these benefitial free features to get more involved with the community and enjoy the many products, services, tools, tutorials, etc. that we provide frequently.

SIGN UP NEWSLETTER RSS FEED